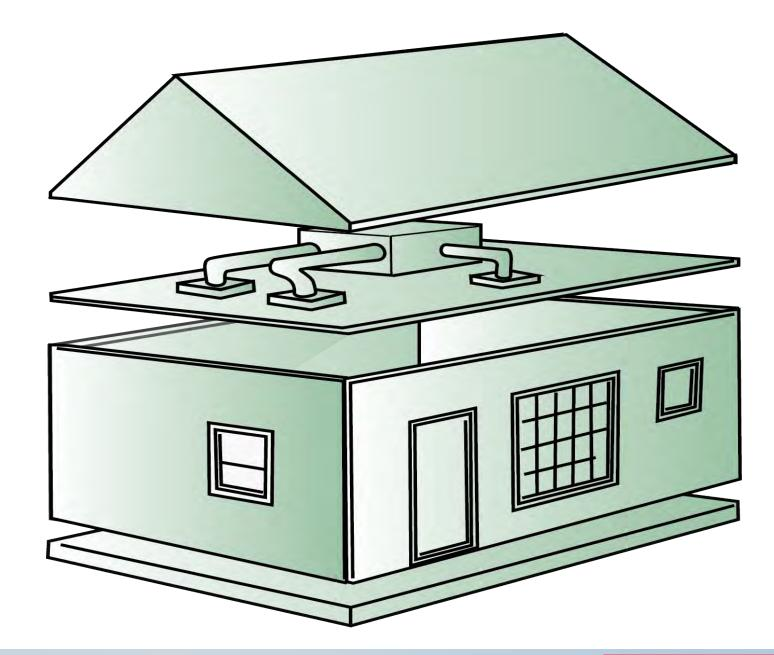
Where Home Performance Meets HVAC Design

David Richardson National Comfort Institute davidr@ncihvac.com

Adam Mufich A-Team Heating & Air Conditioning

Content and illustrations © NCI, Inc. 2024





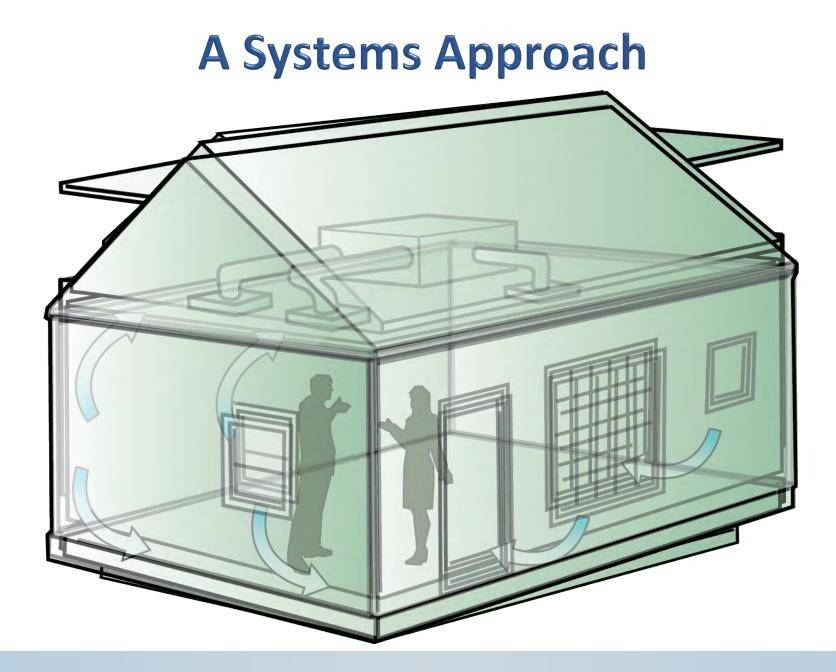


Preview

- A Systems Approach Battle
- HVAC Performance Meets Home Performance An Example
- A Different View of the HVAC and Building
- Review and Next Steps













Comfort Institute. Inc



Unintended Casualties







thermal (1742): a: of, relating to, or caused by heat b: a state of matter dependent upon temperature


Merriam-Webster's

dissonance $\setminus (1565)$: a: a lack of agreement b: an instance of inconsistency or disagreement

Merriam-Webster's

Thermal Dissonance


A conflict between systems in an as built environment.





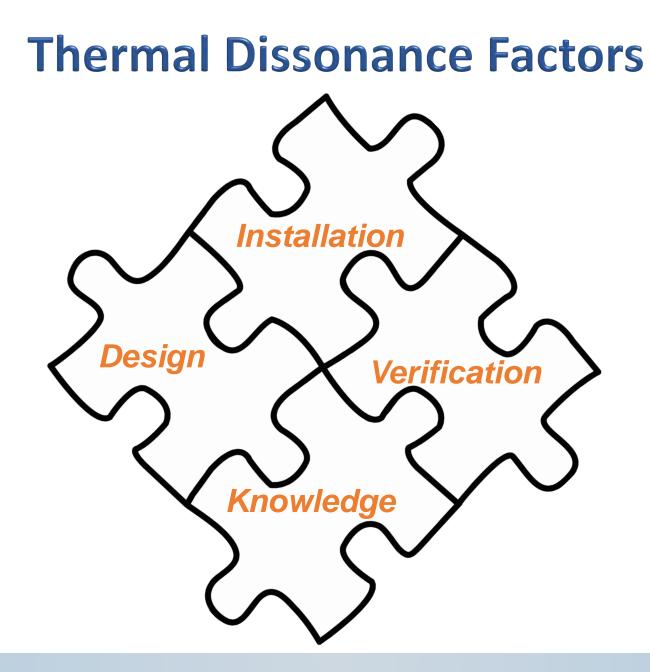


Thermal Dissonance Obstacles





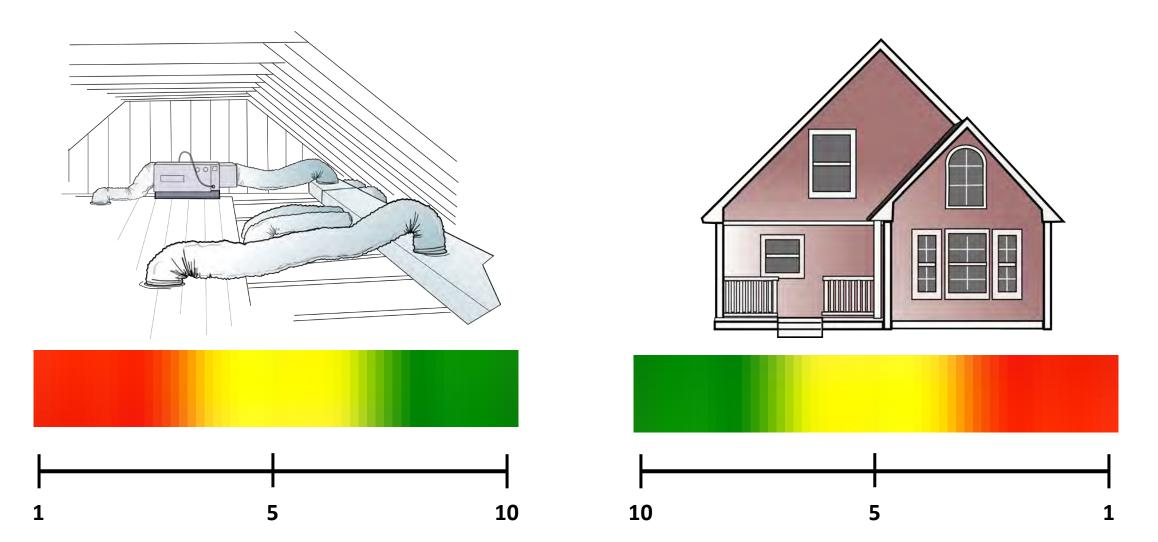








The Thermal Dissonance Scale







William G. Barfield




Built in 1902





What Is A Passive House?

- Building Standard
- Energy Efficient
- Quality Construction
- Thoughtful Design
- Comfortable
- Sustainable







HVAC Design

- Heat Loss/Gain (Manual J)
- Equipment Selection (Manual S)
- Air Distribution/Grille Selection (Manual T)
- Duct Layout/Sizing (Manual D)





Anthony Amadio – www.PEloadcalcs.com









HVAC Design













Kitchen Exhaust





1.65 CFM Leakage @ 50 Pa





Duct Tightness



BEFORE SERVICE

343.4 CFM of Leakage, equivalent to a 64.9 Square Inch Hole or 34% of the system capacity of 1000.0 CFM

AFTER SERVICE

9.7 CFM of Leakage, equivalent to a 1.8 Square Inch Hole or 0.97% of system capacity






Air Balancing








Commissioning







Air Sealing





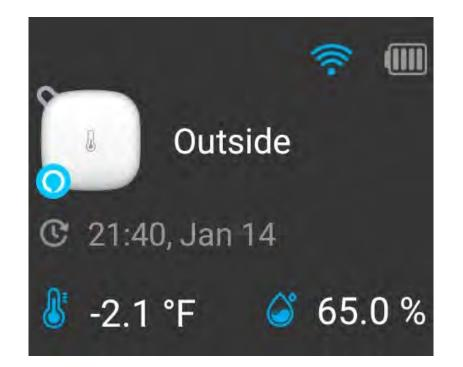


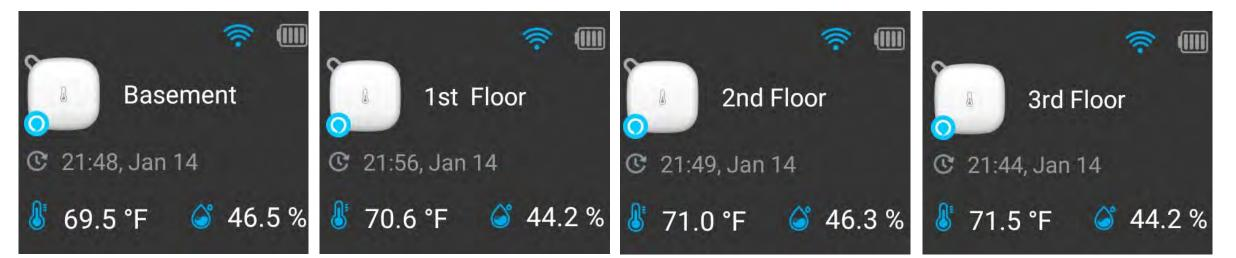
Manual D

- "There is a uniform sensation of comfort for the entire living space, when the temperature difference between any two rooms is 2°F or less.
- However, for most architecture it is difficult, if not <u>**IMPOSSIBLE**</u>, to satisfy this requirement with a single-zone air distribution system"





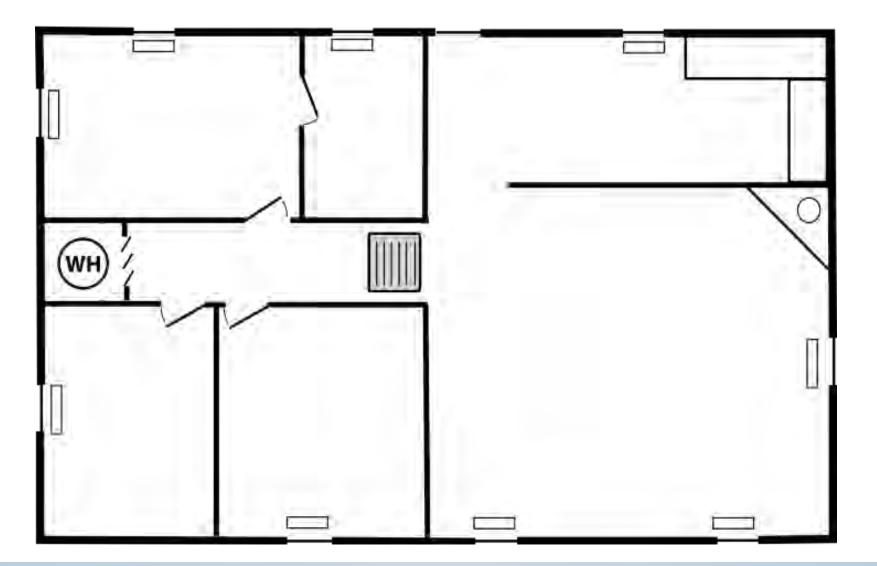








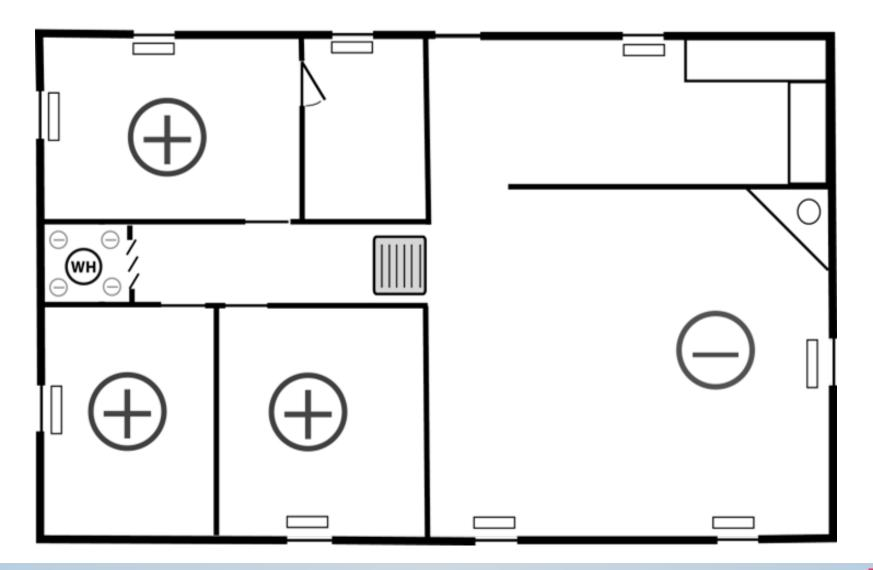
A Different View of the HVAC and Building





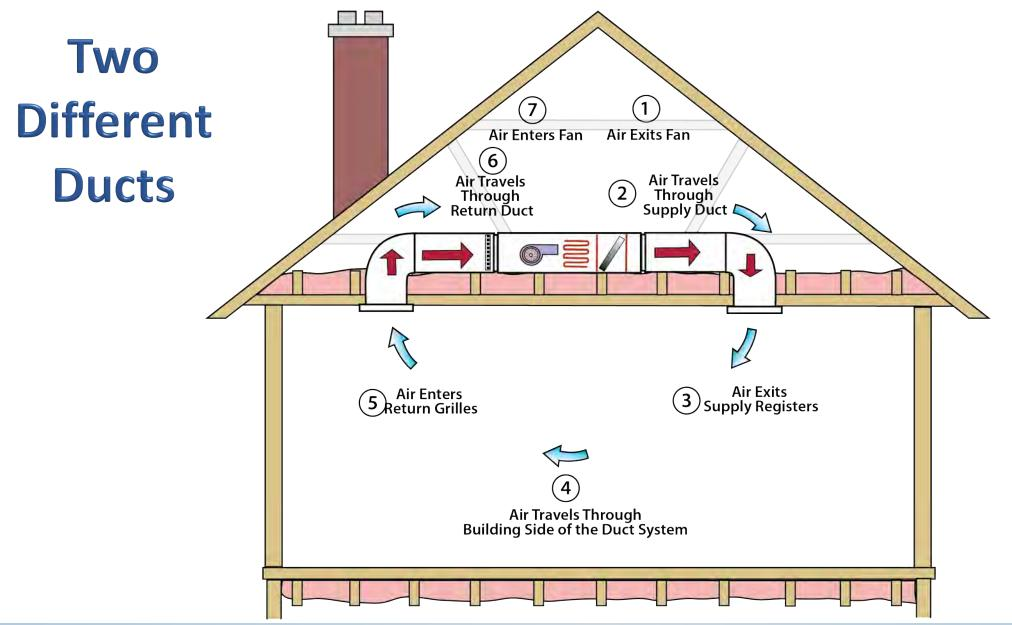


A Different View of the HVAC and Building





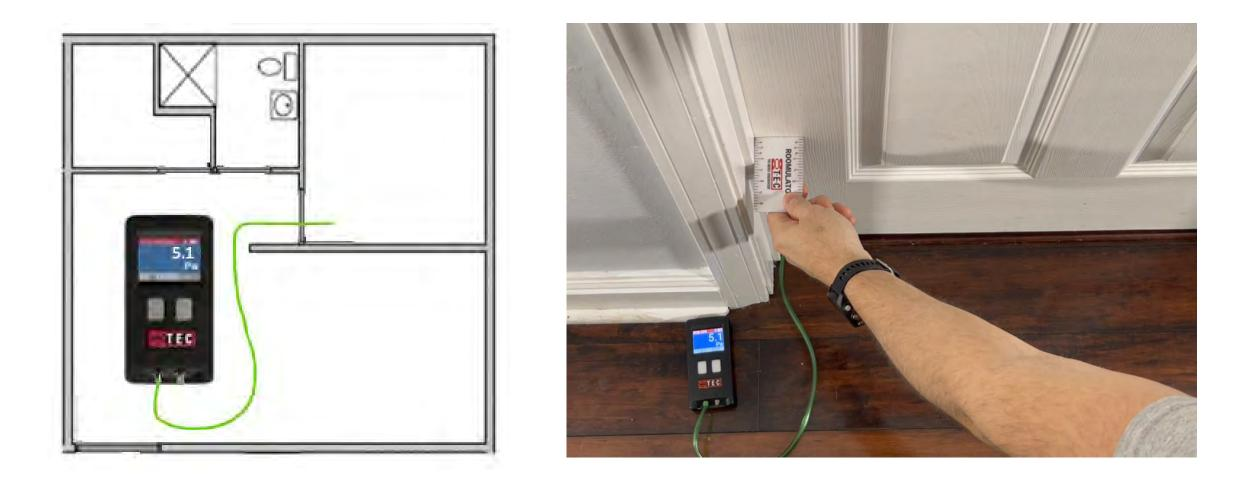








Measure Room "Static Pressure"

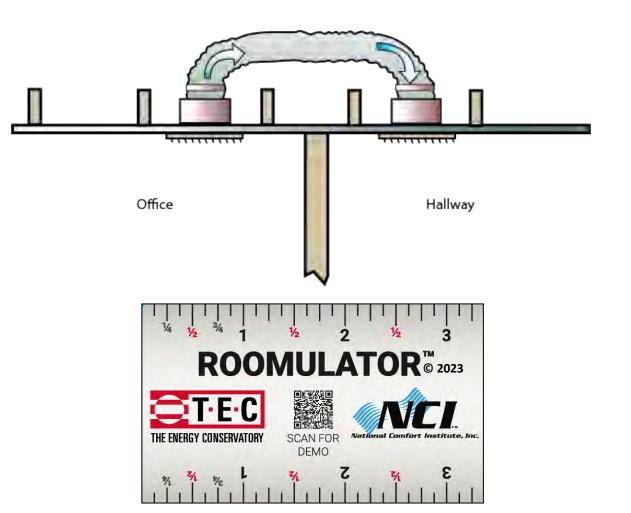






Size Passive Return Air









Preview

- A Systems Approach Battle
- HVAC Performance Meets Home Performance An Example
- A Different View of the HVAC and Building
- Review and Next Steps





Next Steps

- 1. Figure out <u>why</u> you should combine HVAC and Home Performance.
- 2. Purchase any needed test instruments you may not currently own.
- 3. Practice by testing and diagnosing your home or office.
- 4. Teach others as you learn.
- 5. Add room pressure testing to your service calls and installs.
- 6. Advance your testing skills beyond room pressure.
- 7. Become known as the "specialists" in your community.





About NCI

Currently we train over 3,000 industry professionals each year and have certified over 50,000 people since our beginning in 1993.

In addition to innovative business and technical training, we offer memberships with distinctive member benefits.

With a dedicated staff nearly 30 strong, NCI wants to continue to be a resource supporting your ongoing learning and business success.



www.nationalcomfortinstitute.com





